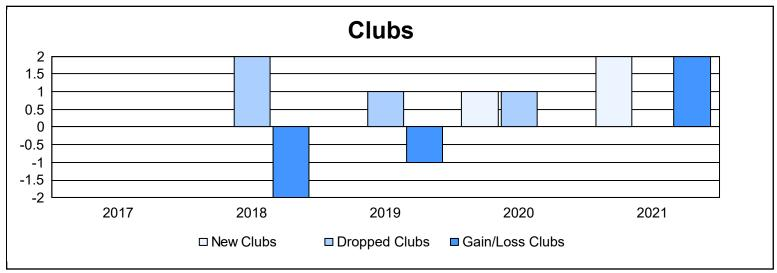
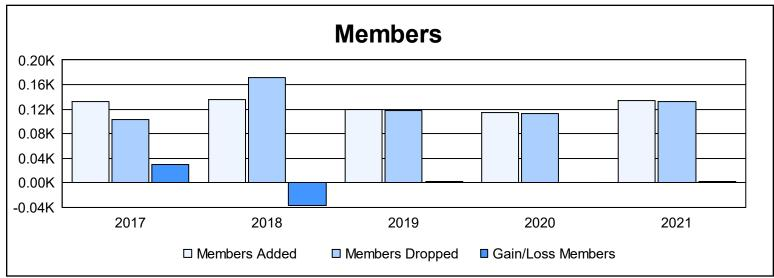
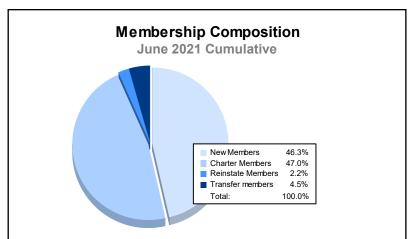
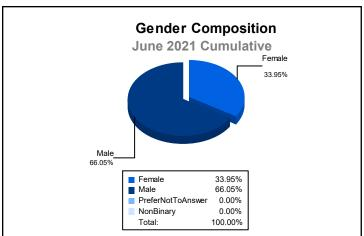
District 22 B As of June 2021 Cumulative

Year	New Clubs	Dropped Clubs	Gain/ Loss Clubs	New Members	Charter Members	Reinstate Members	Transfer Members	Total Member Added	Total Members Dropped	Gain/ Loss Members
2016-2017	0	0	0	120	1	7	4	132	103	29
2017-2018	0	2	-2	119	0	3	13	135	172	-37
2018-2019	0	1	-1	117	0	0	3	120	118	2
2019-2020	1	1	0	88	21	3	2	114	113	1
2020-2021	2	0	2	62	63	3	6	134	132	2
Average	1	1	0	101	17	3	6	127	128	-1









MBR0065 Page 2 of 2 5/10/2022 2:54:41AM